PRIMERO

PRIMERO

PRIMERO

FARM

PRIMERO 9000

PRIMERO 9000-3967

PRIMERO 9000 – 3967 is the economical multi-purpose combination designed to meet the demands of the forestry and agricultural industry. It is very well suited for the transportation of timber from the forest to road side and also fire wood length and day to day clearance work on small farms to the largest of estates. The loader has great lifting force, which enables the Primero to be adapted to other work besides timber. Slewing device is equipped with 4 cylinders which guarantees plenty of slewing torque, 2 racks are also fitted to spread the load evenly and to ensure trouble free operation.

PRIMERO PRIMERO PRIMERO


Support legs are designed for increased stability even when on unstable ground. The 400 tyres fitted also ensure stability and manoeuvrability, while ground damage is also kept to a minimum. The basic equipment includes hydraulic support legs, removable head board, 3 sets of bolsters, hydraulic steering drawbar with 2 cylinders and control valve. Original Farmi HK4066 can also be mounted on Primero 9000 trailer.

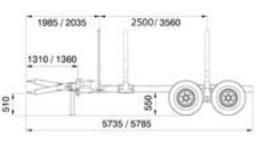


Primero's hydraulic stabiliser legs descend outwards, providing a stable platform to work even from side. Width of these Flap Down model legs (top to top as open is 3200 mm). Primero loaders can also be mounted to the tractor three point linkage.

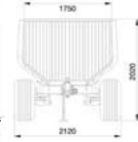


PRIMERO-loader / forest trailer combination is most suitable for the movement of timber from thinnings to early clear fell. It is also well suited for transporting different materials on work sites/ agricultural land.

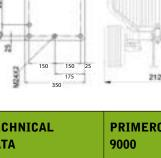




mounting plate



TECHNICAL DATA		PRIMERO 3967	
Gross lifting capacity	kNm brutto	39,0	
	kNm net	26,0	
Max. reach	m	6,7	
Lifting capacity at 4 m	kg	705	
(without grapple / rotator) at max.	kg	445	
Slewing torque	kNm	9,5	
Slewing angle	0	360	
Grapple area tip to tip	m ²	0,17 (0,20)	
Rotator (continious rotation)		GR30	
Grapple rotation torque	kNm	0,70	
Weight of grapple and rotator	kg	95	
Weight without support legs	kg	850	
Weight of adapter + support legs	kg	220	
Recomm. pump capacity	l/m	25-50	
Working pressure	bar	180	
Tree point linkage attachment		standard	
Control valve board	standard	N2/4+4	
	alternative	2 lever on/off	



DATA	9000		
Load capacity	9.000 kg		
Load area	2,05 m ²		
Ground clearance	540 mm		
Frame tube dimensions	160x160x8 mm		
Hydraulic steering	standard		
Bolsters	standard 3 pairs		
Drum brake	accessory		
Wheels	400/60-15, 5PR14		
Own weight	1100 kg		
Suitable FARMI cranes	HK4066		
NACE we are the wight to we have a second			



Farmi Forest Corporation Ahmolantie 6 74510 Iisalmi FINLAND Tel +358 (0)17 83 241 Fax +358 (0)17 8324 372 www.farmiforest.fi We reserve the right to make changes

PRNENY08 11/07